NKS PRESET LIBRARY : GFORCE ODDITY3 For Komplete Kontrol / Maschine



Freelance oundLabs

8 March 2023

Intro

Welcome to the Gforce Oddity3 NKS Library for the Native Instruments Komplete Kontrol / Maschine software and hardware.

This NKS library contains all factory presets for the Oddity3 VST in NKS format with full controller mapping, detailed tagging, sound previews and library artwork.

Compatibility / Requirements

- Komplete Kontrol 2.8+ / Maschine 2.16+
- Supports Maschine MK2/MK3/Studio
- Supports All Komplete Kontrol Keyboards
- Supports VST3 64bit
- Supports PC / Mac
- Gforce Oddity3 Required

This is NKS compatibility files only. This will not work without the actual VST/Library being installed

This library supports the VST3 version of Oddity3 only

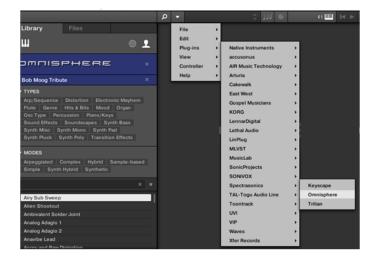
Download

A free version is available that contains a handful of presets for you to test with.

The full version is available for purchase with an immediate download.



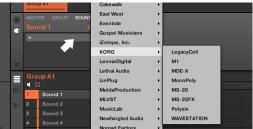
Installation



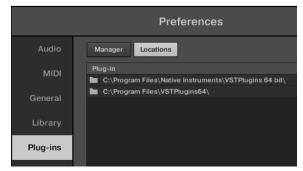
First ensure you have the VST plug-in installed and available to the software. Confirm if you need the VST2 or VST3 version.

In Komplete Kontrol It should already appear in your File > Plug-ins menu.

In Maschine open the plug-in browser and check the VST is listed:



If the plug-in does not appear in these locations you need to check the VST is available at the location set within Preferences. Perform a rescan if any changes are made.



Once the plug-in is confirmed installed and working with the software, copy the preset and artwork (if included) to the following locations:

Database Files: Contains the browser images and database details for the Komplete browser. Place the "image" and "dist_database" folders in the following location (or copy the sub folders inside these folders if they exist):

Windows: C:\Users\Public\Public Documents\NI Resources

MAC: /Users/Shared/NI Resources

- → • ↑	> Co	omputer > OS [SSD] (C:) > Users	> Public > Public Documents > 1	VI Resources >
🖈 Quick access	^	Name	Date modified	Type Siz
	*	_DatabaseResources	20-Sep-16 7:31 AM	File folder
Downloads		database	10-Oct-17 2:14 AM	File folder
Documents	*	dist_database	21-Jul-17 9:54 AM 10-Oct-17 1:11 AM	File folder File folder
E Pictures	*	<u> </u>		
😻 Dropbox	*			

Image Folder Example:

^	Name	Date modified Type
k access	spectrasonics	18-Feb-17 2:23 PM File folder
ktop 🖈	korg	21-Jan-17 6:10 PM File folder
vnloads 🖈	airmusictech	13-Jan-17 10:02 AM File folder
uments 🖈	ennardigital	20-Nov-16 12:55 P File folder
tures 🖈	kontour	21-Sep-16 5:09 PM File folder
	molekular	21-Sep-16 5:09 PM File folder
pbox 🖈	A second seco	
Database F	older Fxample:	01 Care 16 5:00 DM - File falder
	^	Public Documents > NI Resources > dist_datab
→ * ↑ • • •	OS [SSD] (C:) > Users > Public >	
→ × ↑ 📴 « (Quick access	OS [SSD] (C:) > Users > Public >	Public Documents > NI Resources > dist_datab
→ · ↑ · · · · · · · · · · · · · · · · ·	OS [SSD] (C:) > Users > Public >	Public Documents → NI Resources → dist_datab. Date modified Type
→ × ↑ 💁 « (• Quick access	OS [SSD] (C:) > Users > Public > Name ^ airmusictech	Public Documents > NI Resources > dist_datab. Date modified Type 13-Jan-17 10:03 AM File folder

All User library database and image files will be held in these folders with a unique folder for each vendor/plug-in.

NOTE: Be sure to <u>copy</u> the sub folders into the above locations. You want to add the folders with the existing folders. <u>Mac users</u> should be cautious NOT to "Replace" the entire image or database folder with the included ones. You must copy these folders INTO the image and database folders (Merge)

Preset Files: Contains the preset files that need to be added to your user library. Copy this folder to your user library location. By default the user library is located at:

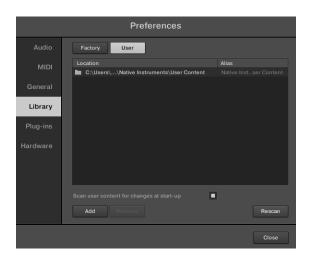
WIN: C:\Users\[USER]\Documents\Native Instruments\User Content

MAC: Users/[USER]/Documents/Native Instruments/User Content

You can confirm this location within the Komplete\Maschine software Preferences > Library > User Library

	> Cor	mputer > Documents > Native Instru	ments → User Content →
	^	Name	Date modified
s	*	Lethal	28-Aug-17 12:59 P
			10-Oct-17 4:05 PM
s	*	Xpand!2	28-Aug-17 12:55 P
ts	*	Z3TA+ 2_64	24-Jul-17 10:05 AM
		In the Contra Contra Contra State	10 84 17 7.30 484

NOTE: If you already have a previous version of this NKS library you should delete it and replace with the latest version.



After the files have been copied, launch the Komplete Kontrol in <u>STANDALONE</u> mode to do a library update. If the software is not set to auto-scan on start-up, open Preferences > Library then select Rescan

Updating library	
3184 items found Currently scanning/User Content/	
	CANCEL

If everything has worked correctly you should now see the plug-in listed in the browser with an assigned category, artwork for the plug-in and the installed presets will be listed in the browser. A new installed library will create a new Bank entry.

Be sure you are looking in the User Library	as User created NKS files do not appear in th	e factory library.

Problems?

If artwork is not displayed or the categories are not created there may be differences in how your VST plug-in is labelled compared to the database files. For all issues please visit the <u>Forum Thread</u>

Installation Video PC:

https://www.youtube.com/watch?v=d1XnEDdMu0s

Installation Video Mac:

https://www.youtube.com/watch?v=amzq_T5kc90

The Preset Browser



Presets are accessed by selecting the User library icon at the top of the browser

You can browse using any tags or reconfigure/rename tags using the tag editor in Komplete/Maschine.

Selecting a preset from the list will open the plug-in and automatically load the preset. You can then use the mapped controls to start tweaking the sounds.

Controller Mappings



Almost all available parameters have been mapped for deep control over the synth.

Controller Reference

	[4]	
-	: [1]====================================	
Control 1	(ID: 1065737701):	Macro 1 [MACRO]
Control 2	(ID: 1065737702):	Macro 2
Control 3	(ID: 1065737703):	Macro 3
Control 4	(ID: 1065737704):	Macro 4
Control 5	(ID: 2032131299):	Amp [MAIN]
Control 6	(ID: 10749008) :	Spread
Control 7	(ID: 866869184):	Pan Mode
Control 8	(ID: 2127105670):	Vintage
Controller Page	: [2]====================================	
Control 1	(ID: 1000902993):	Cutoff [FILTER]
Control 2	(ID: 1517415701):	Reso
Control 3	(ID: 440413938):	Туре
Control 4	(ID: 428689867):	HPF Cutoff
Control 5	(ID: 996298963):	Gain
Control 6	(ID: 1198471641):	Attack [AR]
Control 7	(ID: 263868054):	Release
Control 8	· · · · ·	_
Controller Page	: [3]====================================	
Control 1	(ID: 1344254058):	Noise [MIXER]
Control 2	(ID: 1502451845):	Sub
Control 3	(ID: 1008542229):	VCO 1
	. ,	VCO 1 VCO 2
Control 4	(ID: 1008572020):	
Control 5	(ID: 1529334360):	· · · · ·
Control 6	(ID: 763675170):	Sub
Control 7	(ID: 710420402):	VCO 1
Control 8	(ID: 739049553):	VCO 2
Controller Page	: [4]========	
Control 1	(ID: 1916777698):	Key Track [VCF]
Control 2	(ID: 971015640):	Key Src
Control 3	(ID: 391419197):	LFO Mod
Control 4	(ID: 1835396321):	LFO Src
Control 5	(ID: 893273077):	ENV Mod
Control 6	(ID: 212997417):	Env Src
Control 7	(ID: 1450461478):	VCA Env Depth [VCA]
Control 8	(ID: 1967808745):	VCA Mod Source
Controller Page	: [5]====================================	
Control 1	(ID: 2115475114):	Attack [ADSR]
Control 2	(ID: 1940937496):	Decay
Control 3	(ID: 2126169601):	Sustain
Control 4	(ID: 773688293):	Release
Control 5	(ID: 1496376808):	Env Src
Control 6		
Control 7		
	(ID: 1097949068):	Repeat
Control 8		
Control 8	(ID: 1097949068): (ID: 362125911): 	Repeat Trig Src -
Control 8 Controller Page	(ID: 1097949068): (ID: 362125911): 	Repeat Trig Src -
Control 8 Controller Page Control 1	(ID: 1097949068): (ID: 362125911): 	Repeat Trig Src - Coarse [SUB OSC]
Control 8 Controller Page Control 1 Control 2	(ID: 1097949068): (ID: 362125911): 	Repeat Trig Src
Control 8 Controller Page Control 1 Control 2 Control 3	(ID: 1097949068): (ID: 362125911): 	Repeat Trig Src - Coarse [SUB OSC] Fine Type
Control 8 Controller Page Control 1 Control 2 Control 3 Control 4	(ID: 1097949068): (ID: 362125911): 	Repeat Trig Src
Control 8 Control 1 Control 2 Control 3 Control 4 Control 5	(ID: 1097949068): (ID: 362125911): 	Repeat Trig Src
Control 8 Control 1 Control 2 Control 3 Control 4 Control 5 Control 6	(ID: 1097949068): (ID: 362125911): 	Repeat Trig Src
Control 8 Control 1 Control 2 Control 3 Control 4 Control 5 Control 6 Control 7	(ID: 1097949068): (ID: 362125911): (ID: 362125911): (ID: 1858799462): (ID: 1858799462): (ID: 1570731569): (ID: 1570731569): (ID: 870264148): (ID: 160004242): (ID: 116059569): (ID: 1156554994):	Repeat Trig Src
Control 8 Control 1 Control 2 Control 3 Control 4 Control 5 Control 6	(ID: 1097949068): (ID: 362125911): 	Repeat Trig Src

Control 1 Control 2 Control 3 Control 4 Control 5 Control 6 Control 7 Control 8	(ID: 1292409814): (ID: 2048353953): (ID: 1166644740): (ID: 562373196): (ID: 241108028): (ID: 480060780): (ID: 1438297046): (ID: 288318098):	Coarse [VCO 1] Fine FM LFO FM Env PW PW Mod LFO Mode PW Mod Src
Controller Page:	[8]====================================	=======================================
Control 1	(ID: 1642942103):	Coarse [VCO 2]
Control 2	(ID: 240899490):	Fine
Control 3	(ID: 1517177029):	FM LFO
Control 4	(ID: 912905485):	FM Env
Control 5	(ID: 591640317):	PW
Control 6	(ID: 820089965):	PW Mod
Control 7	(ID: 1009608957):	Sync
Control 8	(ID: 91804593) :	PW Mod Src
Controller Page:	[9]====================================	=================================
Control 1	(ID: 809999917):	Freq [LFO]
Control 2	(ID: 810394192):	Sync
Control 3	(ID: 478509456):	Retrigger
Control 4		_
Control 5	(ID: 372832226):	Input 1 [S/H MIX]
Control 6	(ID: 372832227):	Input 2
Control 7	(ID: 876203873):	Source 1
Control 8	(ID: 876203874):	Source 2
Controller Page:	[10]====================================	
Control 1	(ID: 1944963580):	Output Lag [S/H]
Control 2	(ID: 2043860894):	Source
	(ID, 2720/11720),	Key Mode [SETTING]
Control 3	(ID: 373041738):	
Control 4	(ID: 1134078994):	Tune
Control 4 Control 5	(ID: 1134078994): (ID: 100386070):	Tune Poly
Control 4 Control 5 Control 6	(ID: 1134078994): (ID: 100386070): (ID: 220374873):	Tune Poly MS/Beat
Control 4 Control 5 Control 6 Control 7	(ID: 1134078994): (ID: 100386070):	Tune Poly
Control 4 Control 5 Control 6	(ID: 1134078994): (ID: 100386070): (ID: 220374873):	Tune Poly MS/Beat
Control 4 Control 5 Control 6 Control 7 Control 8	(ID: 1134078994): (ID: 100386070): (ID: 220374873): (ID: 2255071) : 	Tune Poly MS/Beat Hold
Control 4 Control 5 Control 6 Control 7 Control 8 Controller Page: Control 1	(ID: 1134078994): (ID: 100386070): (ID: 220374873): (ID: 2255071) : 	Tune Poly MS/Beat Hold - On / Off [DISTORT]
Control 4 Control 5 Control 6 Control 7 Control 8 Controller Page: Control 1 Control 2	(ID: 1134078994): (ID: 100386070): (ID: 220374873): (ID: 2255071) : [11]===================================	Tune Poly MS/Beat Hold
Control 4 Control 5 Control 6 Control 7 Control 8 Controller Page: Control 1 Control 2 Control 3	(ID: 1134078994): (ID: 100386070): (ID: 220374873): (ID: 2255071) : [11]===================================	Tune Poly MS/Beat Hold
Control 4 Control 5 Control 6 Control 7 Control 8 Controller Page: Control 1 Control 2 Control 3 Control 4	(ID: 1134078994): (ID: 100386070): (ID: 220374873): (ID: 2255071) : [11]===================================	Tune Poly MS/Beat Hold
Control 4 Control 5 Control 6 Control 7 Control 8 Control 1 Control 2 Control 3 Control 4 Control 5	(ID: 1134078994): (ID: 100386070): (ID: 220374873): (ID: 2255071) : [11]===================================	Tune Poly MS/Beat Hold
Control 4 Control 5 Control 6 Control 7 Control 8 Control 1 Control 2 Control 3 Control 4 Control 5 Control 6	<pre>(ID: 1134078994): (ID: 100386070): (ID: 220374873): (ID: 2255071) : </pre>	Tune Poly MS/Beat Hold
Control 4 Control 5 Control 6 Control 7 Control 8 Control 1 Control 2 Control 3 Control 3 Control 4 Control 5 Control 6 Control 7	(ID: 1134078994): (ID: 100386070): (ID: 220374873): (ID: 2255071) : [11]===================================	Tune Poly MS/Beat Hold
Control 4 Control 5 Control 6 Control 7 Control 8 Control 1 Control 2 Control 3 Control 4 Control 5 Control 6	<pre>(ID: 1134078994): (ID: 100386070): (ID: 220374873): (ID: 2255071) : </pre>	Tune Poly MS/Beat Hold
Control 4 Control 5 Control 6 Control 7 Control 8 Control 1 Control 2 Control 3 Control 4 Control 5 Control 6 Control 7 Control 8 Control 8 Control 8	<pre>(ID: 1134078994): (ID: 100386070): (ID: 220374873): (ID: 2255071) : </pre>	Tune Poly MS/Beat Hold
Control 4 Control 5 Control 6 Control 7 Control 8 Control 1 Control 2 Control 3 Control 3 Control 4 Control 5 Control 6 Control 7 Control 8 Control 8	<pre>(ID: 1134078994): (ID: 100386070): (ID: 220374873): (ID: 2255071) : </pre>	Tune Poly MS/Beat Hold
Control 4 Control 5 Control 6 Control 7 Control 8 Control 1 Control 2 Control 3 Control 4 Control 5 Control 6 Control 7 Control 8 Control 8 Control 8	<pre>(ID: 1134078994): (ID: 100386070): (ID: 220374873): (ID: 2255071) : </pre>	Tune Poly MS/Beat Hold
Control 4 Control 5 Control 6 Control 7 Control 8 Control 1 Control 2 Control 3 Control 4 Control 5 Control 6 Control 7 Control 8 Control 8 Control 1 Control 2 Control 3 Control 3	<pre>(ID: 1134078994): (ID: 100386070): (ID: 220374873): (ID: 2255071) : </pre>	Tune Poly MS/Beat Hold
Control 4 Control 5 Control 6 Control 7 Control 8 Control 1 Control 2 Control 3 Control 4 Control 5 Control 6 Control 7 Control 7 Control 8 Control 1 Control 2 Control 3 Control 4 Control 7 Control 3 Control 4 Control 1 Control 2 Control 3 Control 4	<pre>(ID: 1134078994): (ID: 100386070): (ID: 220374873): (ID: 2255071) : </pre>	Tune Poly MS/Beat Hold
Control 4 Control 5 Control 6 Control 7 Control 8 Control 1 Control 2 Control 3 Control 4 Control 5 Control 6 Control 7 Control 7 Control 8 Control 1 Control 2 Control 3 Control 4 Control 2 Control 3 Control 4 Control 3 Control 4 Control 5	<pre>(ID: 1134078994): (ID: 100386070): (ID: 220374873): (ID: 2255071) : </pre>	Tune Poly MS/Beat Hold
Control 4 Control 5 Control 6 Control 7 Control 8 Control 1 Control 2 Control 3 Control 4 Control 5 Control 6 Control 7 Control 8 Control 1 Control 8 Control 1 Control 2 Control 3 Control 4 Control 3 Control 4 Control 2 Control 3 Control 1 Control 5 Control 3 Control 3 Control 4 Control 5 Control 3 Control 4 Control 5 Control 6	<pre>(ID: 1134078994): (ID: 100386070): (ID: 220374873): (ID: 2255071) : </pre>	Tune Poly MS/Beat Hold
Control 4 Control 5 Control 6 Control 7 Control 8 Control 1 Control 2 Control 3 Control 4 Control 5 Control 6 Control 7 Control 8 Control 1 Control 2 Control 8 Control 1 Control 2 Control 3 Control 4 Control 2 Control 3 Control 1 Control 2 Control 3 Control 3 Control 4 Control 5 Control 3 Control 4 Control 5 Control 7 Control 7 Contro	<pre>(ID: 1134078994): (ID: 100386070): (ID: 220374873): (ID: 2255071) : </pre>	Tune Poly MS/Beat Hold On / Off [DISTORT] Gain Tone On / Off [DELAY] Amount Feedback Time L Time R On / Off [REVERB] Pre Delay Size Decay Freq Depth Sampling
Control 4 Control 5 Control 6 Control 7 Control 8 Control 1 Control 2 Control 3 Control 4 Control 5 Control 6 Control 7 Control 8 Control 1 Control 8 Control 1 Control 2 Control 3 Control 4 Control 3 Control 4 Control 2 Control 3 Control 1 Control 5 Control 3 Control 3 Control 4 Control 5 Control 3 Control 4 Control 5 Control 6	<pre>(ID: 1134078994): (ID: 100386070): (ID: 220374873): (ID: 2255071) : </pre>	Tune Poly MS/Beat Hold

FAQ?

Keep up to date with the latest NKS Library releases, updates and improvements Subscribe to our Monthly newsletter

Can these presets be added to the Factory Library?

Yes they can. There are a couple of files that need to be created which are specific to your install locations. There are instructions on how to do this <u>Here</u>

Which Native Instruments Keyboard/Maschine hardware does this work with?

The NKS libraries will work with ANY Komplete Keyboard or Maschine Hardware

I'm not hearing any sound previews?

Check your preview volume is up in the Factory library and check you have a .preview folder with sound files in it. Some presets may have missing files so please report any issues with presets stating the preset name and the instrument/library.

I've noticed some issues

If you find any issues with incorrectly saved presets, sound preview issues, incorrect tagging etc please let us know the details and we will try and fix this up as quickly as possible.

I'm having some installation\usability issues

If you are having issues with installing and using the preset library, check out the <u>Forum Thread</u> to ask other users who may have some solutions. Also, check above for installation videos. Feel free to contact us if you still have issues.

Images are not displaying for the libraries!

This is normally down to the installation of the database/image folders not being correct. In some cases the plugin name could be different. If you cannot resolve your issue feel free to contact us (links below).

Can I get other VSTs or preset library's created as NKS?

I can only create presets for instruments I own or have a copy of. I am always on the lookout for new VST instruments at good prices so may do more down the track. If you are able to offer me a legal copy of a VST or can transfer me the library I can have a look if it is possible to make NKS compatible. If you are a plugin developere it may also be possible to add NKS compatibility for official factory inclusion. Feel free to contact me.

Contact \ Links

freelancesoundlabs.com
admin@freelancesoundlabs.com
[Release] 3 rd Party NKS Preset Pack for Komplete Kontrol
Freelance Soundlabs 3rd Party NKS Libraries for Komplete Kontrol / Maschine
https://www.facebook.com/freelancesoundlabs/
https://www.youtube.com/user/jestermgee

Disclaimer / Legal

All product and company names are trademarks[™] or registered[®] trademarks of their respective holders. We do not imply any affiliation or association with any of the companies and reference is in "fair use" terms. "Komplete Kontrol" and "Maschine" are trademarks or registered trademarks of Native Instruments[®]. VST is a registered trademark of Steinberg Some trademark references may appear in this document belonging to others with no association with Freelance Soundlabs, including references which may not display the [®] symbol. All references to other trademarks belonging to third parties that appear in this document shall be understood to refer to those registered trademark owned by others.

No guarentee is offered that the included library will work in all cases. A test version can be downloaded before purchase as refunds are not offered for incompatibility, change of mind or any other reason. Because of the nature of the product refunds are not possible but assistance is available before purchase to best ensure things wll work for you.

Users are not authorised to share, distribute or host the files in this download with anyone else without the consent of Freelance SoundLabs. A lot of work goes into managing this project, hosting the files and writing documentation and I am also an active forum member helping out users. Income from these libraries helps to develop further libraries and support users. We actively check these libraries are not being distributed and each users download contains a hidden fingerprint which will result in your account being closed if files linked to your account are found available for download elsewhere so please do not distribute with others.

NKS Library: GForce Oddity3 Changelog

v3.0.0 (8 Mar 2023) - Initial Version