# NKS PRESET LIBRARY : UVI IRCAM PREPARED PIANO 2 For Komplete Kontrol / Maschine





30 January 2024

### Intro

Welcome to the IRCAM Prepared Piano 2 NKS Library for the Native Instruments Komplete Kontrol / Maschine software and hardware.

This library contains a detailed NKS library allowing browsing and full control of all presets in the Prepared Piano 2 instrument. All controls (including Arp and effects) are accessible and the library includes sound previews, database and artwork files and will work with both Falcon and Workstation.

# **Compatibility / Requirements**

- Supports Komplete Kontrol 2.8+ / Maschine 2.16+
- Supports Maschine MK2/MK3/Studio/M+
- Supports All Komplete Kontrol Keyboards
- Supports VST2/VST3
- Supports PC / Mac
- Supports Falcon or Workstation
- UVI IRCAM Prepared Piano 2 Required

This is NKS compatibility files only. This will not work without the actual VST/Library being installed

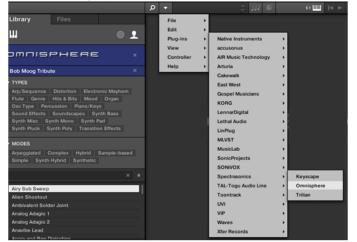
### **Download**

A free version is available that contains a handful of presets for you to test with.

The full version is available for purchase with an immediate download.



### Installation



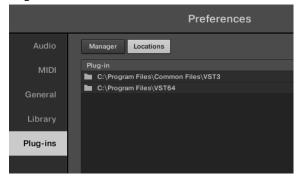
First ensure you have the VST plug-in installed and available to the software. Confirm if you need the VST2 or VST3 version.

In Komplete Kontrol It should already appear in your File > Plug-ins menu.

In Maschine open the plug-in browser and check the VST is listed:

 ···							
	Grou	IDAT		Cakewalk	,		
	MASTER GROUP SOUND		East West			_	
۲				Eventide	-		
G			Gospel Musicians	-			
			iZotope, Inc.	- × .			
				KORG	•	LegacyCell	
	-		LennarDigital	-	M1		
<u> </u>				Lethal Audio	-	MDE-X	
	Group A1		1	LinPlug	-	MonoPoly	
			_	MeldaProduction	•	MS-20	1.3
	1	Sound 1		MLVST		MS-20FX	
fr-		Sound 2					
Ľ		Sound 3		MusicLab	' '	Polysix	
	4	Sound 4		Newfangled Audio	•	WAVESTATION	
	-			Nomad Factory			

If the plug-in does not appear in the list of plugins, check that you have the correct paths to your VST folders in Preferences > Plugins > Locations. VST3 should be a default location but if you use VST2, make sure the correct path/s are listed theen rescan.



Once the plug-in is confirmed installed and working with the software, copy the preset and artwork (if included) to the following locations:

Database Files: Contains the browser images and database details for the NKS browser. Copy the "image" and "dist\_database" folders included in the zip file to the following locations (existing image/dist\_database folders may already exist so you want to just merge these files):

#### Windows: C:\Users\Public\Public Documents\NI Resources

#### MAC: /Users/Shared/NI Resources

	ciipboaru		Organize	INCAN		Open
← → • ↑	→ Co	omputer > OS [SSD] (C:) >	Users > Public > P	ublic Documents > N	II Resources →	
_	^	Name		Date modified	Туре	Siz
A Quick acces		_DatabaseResources		20-Sep-16 7:31 AM	File folder	
Desktop	*	database		10-Oct-17 2:14 AM	File folder	
Download		dist_database		21-Jul-17 9:54 AM	File folder	
🔮 Document	ts 🖈	🔜 image		10-Oct-17 1:11 AM	File folder	
Pictures	*					
😻 Dropbox	*					

Image Folder Example:

	^	Name	Date modified	Туре
access		spectrasonics	18-Feb-17 2:23 PM	File folder
ktop	*	korg	21-Jan-17 6:10 PM	File folder
vnloads	*	airmusictech	13-Jan-17 10:02 AM	File folder
uments		📙 lennardigital	20-Nov-16 12:55 P	File folder
ures	*	kontour	21-Sep-16 5:09 PM	File folder
			21-Sep-16 5:09 PM	File folder
pbox	*		21 Car 16 5:00 DM	Tile Astron

#### Database Folder Example:

	^		
^	Name	Date modified	Туре
Juick access	_		
Desktop 🖈	airmusictech	13-Jan-17 10:03 AM	File folder
· · · · ·	🔄 arturia	22-Jun-17 3:30 PM	File folder
Downloads 🖈	korg	21-Jan-17 6:10 PM	File folder
Documents 🖈	lennardigital	20-Nov-16 12:55 P	File folder

All User library database and image files will be held in these folders with a unique folder for each vendor/plug-in. Do not change the names or ordering of these folders, simply copy and merge with the existing folders in the above location

### MACOS : IMPORTANT!!!

Be sure to <u>copy</u> the sub folders into the above locations. You want to add the folders with the existing folders, not replace existing folder. <u>Mac users</u> should be cautious NOT to "Replace" the entire image or database folder with the included ones. You want to MERGE these files. Choose to replace existing files only if they exist to update them, DO NOT replace the main folders or you will lose all your library artwork for all products!!! *Preset Files:* Contains the preset files that need to be added to your user library. Copy this folder to your user library location. By default the user library is located at:

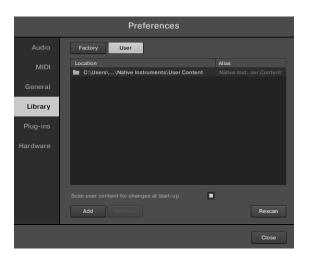
WIN: C:\Users\[USER]\Documents\Native Instruments\User Content

MAC: Users/[USER]/Documents/Native Instruments/User Content

You can confirm this location within the Komplete\Maschine software Preferences > Library > User Library

→ Co	mputer > Documents > Native Instrume	nts > User Content >
^	Name	Date modified
s	Lethal	28-Aug-17 12:59 P
*		10-Oct-17 4:05 PM
s 🖈	Xpand!2	28-Aug-17 12:55 P
ts 🖈	Z3TA+ 2_64	24-Jul-17 10:05 AM
-	materiale Finite Finite alla	10 14 17 7.00 414

### NOTE: If you already have a previous version of this NKS library you should delete it and replace with the latest version.



After the files have been copied, launch the Komplete Kontrol in <u>STANDALONE</u> mode to do a library update. If the software is not set to auto-scan on start-up, open Preferences > Library then select Rescan

	E KONTROL	
Library	Files	
All Instru	iments	<b>.</b>
▼ TYPES		1
Arp / Sequence	Bass Bowed	Strings Brass
Combination	Drums Ethnic W	orld Flute
Genre Guitar	Mallet Instrumer	nts Mood
Multitrack Org	gan Percussion	Piano / Keys
Plucked Strings	Reed Instrumer	nts
Sound Effects	Soundscapes	Synth Lead
Synth Misc S	ynth Pad Vocal	

You will find your new instrument in the **USER LIBRARY** which you can switch to using the user library button.

It is possible to integrate custom libraries into the factory library with all your official NKS instruments, however this requires a small "hack" which is detailed on <u>This Page</u>. For Mac users, this can be a more complicated process than Windows users and please note there is NO SUPPORT available from me to assist beyond the posted article.

If everything has worked correctly you should now see the plug-in listed in the browser with an assigned category, artwork for the plug-in and the installed presets will be listed in the browser.

#### **Problems?**

If you have issues with installation or usage, you can Contact Me or visit the Forum Thread

#### **Installation Video PC:**

https://www.youtube.com/watch?v=d1XnEDdMu0s

Installation Video Mac: https://www.youtube.com/watch?v=amzq\_T5kc90

### **The Preset Browser**

KOMPLETE KONTROL	Ø ▼ 01 Sus	tain	32	الاز \$	6 E			61		▶ 120.0	o	= 1 6	(N
Library Files				* 550									
	and a second a												
IRCAM PREPARED PILOS X	Falcon ▼												
All Banks	() FAL	cor	<b>∠</b> ≡		- 13	ым	AIN MD	KER PEF		120.00		Þ	
▼ TYPES		.001								120.00	<u> </u>		
Arp / Sequence Plano / Keys	Info	Edit		fects	Events	N	lods	Mapper					
Alp/ dequence Plano / Reys						Sci	ript						
▼ CHARACTERS													
Acoustic Airy Arpeggiated Bright Clean			Sel S										
Dark Deep Dirty Dry Electric Evolving	IDCANA	~										UVI-	
Glide / Pitch Mod Lo-Fi Metallic Percussive Sample-based Tempo-synced Wet	IRCAM	PIANO		MA				ARP			\$ ( <sup>+</sup> )	Ĭ	
Sample-Dased Tempo-synced Wer		-											4
					<u></u> tri			<u></u>		<u> </u>	<u> </u>		-
01 Sustain	C3	C#3	D3	D#3	E3	F3	F#3	G3	G#3	A3	A#3	B3	
02 Sustain Pick	and the second second												
03 Sustain Mallet		ΨΨ	UU I	UU	ΨΨ	ΨΨ	T	ΨΨ	ΨΨ	ΨΨ		UU	-
04 Sustain Stick Rebound			-					-	and a state of the	45			
05 Sustain Stick		()	( )	$\bigcirc$	()	()	()	()	$\bigcirc$		$\bigcirc$	()	+
06 Mutes	The second secon	Ť	$\widetilde{+}$	Ť	Ť	Ť	Ť	Ă	Ť	- A		Ť	55
07 Mutes Pick	$\odot$												
08 Mutes Mallet													
09 Mutes Stick													
10 Mutes Stick Rebound													*
11 Harmonics													
12 Harmonics Pick	( )	()	(	()	()	()	$\bigcirc$	()	()	()	()	()	
13 Harmonics Mallet	The second secon	Ť	Ť	Ť	Ť	The second secon	Ť	as	Ť	-	Ť	Ť	
14 Harmonics Stick	$\odot$												
15 Eraser													
16 Eraser Pick													100
17 Eraser Mallet		lininin	بالملط	ded al Re	ind lains	TTT	3	kikili ki	inited live	بالطباك	والبوبي	بالشش	
18 Eraser Stick													
19 Phone 20 Phone Pick	bar hits:	Hand		•	Ø all	Ø oct		😳 select		×	🕻 all	$\times$	
21 Phone Mallet	Sections												
22 Phone Stick													
23 Coins													
24 Coins Pick													
25 Coins Mallet													
26 Coins Stick	3	8	TILL	5	IIa		8	2	IIII	5	8	TITT	10
27 Clothes Pin Mallet	v3.0.1 x64	1 2 3	4 5 6	7 0						190.02 MB		U: 0.4%	Volcarió
A 6573	V3.0.1 X64	1 2 3	4 3 6	/ 0						190.02 MB		0:0.4%	voices: 0

Presets are accessed by selecting the **User library** icon at the top of the browser

You can browse using any tags or reconfigure/rename tags using the tag editor in Komplete/Maschine.

Selecting a preset from the list will open the plug-in and automatically load the preset. You can then use the mapped controls to start tweaking the sounds.

### **Controller Mappings**



All of the edit, FX and Arp controls have been mapped to allow full control of the instrument

### **Controller Reference**

	r . 7			
Controller Page		=====		
Control 1	(ID: 41)	:	Volume	[MAIN]
Control 2	(ID: 42)	:	Pan	
Control 3	(ID: 38)	:	Dynamic	
Control 4	(ID: 39)	:	Velocity	
Control 5	(ID: 33)	:	Tune	
Control 6	(ID: 30)		Release Vol	
Control 7	(ID: 31)	:	Reso Vol	
Control 8	(ID: 31)	:	Tone	
Control 8	(10.32)	•	TONE	
Controller Page	م. [2]			
Control 1				
	(ID: 27)		On / Off	[MIC 1]
Control 2	(ID: 26)		Volume	
Control 3	(ID: 29)		On / Off	[MIC 2]
Control 4	(ID: 28)	:	Volume	
Control 5	(ID: 34)	:	Attack	[ENVELOPE]
Control 6	(ID: 35)	:	Decay	
Control 7	(ID: 36)	:	Sustain	
Control 8	(ID: 37)	:	Release	
	<b>\</b> - <b>/</b>			
Controller Page	e: [3]=====	======	=============	
Control 1	(ID: 8)	:	On / Off	[EQ]
Control 2	(ID: 9)	:	High	[]
Control 3	(ID: 43)	:	High-Mid	
	• •		•	
Control 4	(ID: 10)	:	Mid	
Control 5	(ID: 44)	:	Low-Mid	
Control 6	(ID: 11)	:	Low	
Control 7	(ID: 18)	:	On / Off	[MAXIMIZER]
Control 8	(ID: 19)	:	Threshold	
Controller Page	e: [4]=====	=====	===========	
Control 1	(ID: 0)	:	On / Off	[FREQ SHIFT]
Control 2	(ID: 1)	:	Course	
Control 3	(ID: 2)	:	Spread	
Control 4	(ID: 3)		Mix	
Control 5	(ID: 4)		On / Off	[CLIPPER]
Control 6	(ID: 5)		Drive	
	• •	:		
Control 7	(ID: 6)	:	Tone	
Control 8	(ID: 7)	:	Gain	
Controllor Pag	o. [E]			
Control 1			On / Off	
	(ID: 12)	:	-	[REVERB]
Control 2	(ID: 13)	:	Size	
Control 3	(ID: 14)	:	Decay	
Control 4	(ID: 17)	:	Mix	
Control 5	(ID: 15)	:	Low Decay	
Control 6	(ID: 16)	:	High Decay	
Control 7		_		
Control 8				
		_		
Controller Page	e: [6]=====	=====	==========	
Control 1	(ID: 40)	:	On / Off	[DELAY]
Control 2	(ID: 20)	:	Time	-
Control 3	(ID: 21)	:	Feedback	
Control 4	(ID: 24)		Mix	
Control 5	(ID: 24) (ID: 22)		High Cut	
			-	
Control 6	(ID: 23)		Low Cut	
Control 7	(ID: 46)		In Width	
Control 8	(ID: 47)	:	Out Width	

Control 1 Control 2 Control 3 Control 4 Control 5 Control 6 Control 7 Control 8	(ID: 25) (ID: 53) (ID: 45) 	:	On / Off Mix Type	[CONVOLVER]
Controller Page:	[8]======	=====	=======================================	=============
Control 1	(ID: 48)	:	On / Off	[ARP]
Control 2	(ID: 54)	:	Preset	
Control 3	(ID: 58)	:	Mode	
Control 4	(ID: 59)	:	Motion	
Control 5	(ID: 55)	:	Speed	
Control 6	(ID: 56)	:	Steps	
	<i></i>		_	

(ID: 57) :

\_\_\_\_\_

Octave

Control 7

Control 8

## FAQ?

Keep up to date with the latest NKS Library releases, updates and improvements Subscribe to our Monthly newsletter Follow our Facebook Page for all instant updates when they are released

### Can these presets be added to the Factory Library?

Yes they can. There are a couple of files that need to be created which are specific to your install locations. There are instructions on how to do this <u>Here</u>

### Which Native Instruments Keyboard/Maschine hardware does this work with?

The NKS libraries will work with ALL Komplete Keyboard and Maschine Hardware

### I'm not hearing any sound previews?

Check your preview volume is up in the Factory library and check you have a .preview folder with sound files in it. Some presets may have missing files so please report any issues with presets stating the preset name and the instrument/library.

### I've noticed some issues

If you find any issues with incorrectly saved presets, sound preview issues, incorrect tagging etc please let us know the details and we will try and fix this up as quickly as possible.

### I'm having some installation\usability issues!!!!!!!!

If you are having issues with installing and using the preset library, check out the <u>Forum Thread</u> to ask other users who may have some solutions. Also, check above for installation videos. Feel free to contact us if you still have issues.

### Images are not displaying for the libraries?

This is normally down to the installation of the database/image folders not being correct. In some cases the plugin name could be different. If you cannot resolve your issue feel free to contact us (links below).

### Can I get other VSTs or preset library's created as NKS?

I can only create presets for instruments I own or have a copy of. I am always on the lookout for new VST instruments at good prices so may do more down the track. If you are able to offer me a legal copy of a VST or can transfer me the library I can have a look if it is possible to make NKS compatible. If you are a plugin developere it may also be possible to add NKS compatibility for official factory inclusion. Feel free to contact me.

### **Contact \ Links**

Website:freelancesoundlabs.comEmail:admin@freelancesoundlabs.comForum Page:Freelance Soundlabs 3rd Party NKS Libraries for Komplete Kontrol / MaschineFacebook Page:https://www.facebook.com/freelancesoundlabs/Youtube:https://www.youtube.com/user/jestermgee

### Disclaimer / Legal

All product and company names are trademarks<sup>™</sup> or registered<sup>®</sup> trademarks of their respective holders. We do not imply any affiliation or association with any of the companies and reference is in "fair use" terms. "Komplete Kontrol" and "Maschine" are trademarks or registered trademarks of Native Instruments<sup>®</sup>. VST is a registered trademark of Steinberg. Some trademark references may appear in this document belonging to others with no association with Freelance Soundlabs, including references which may not display the <sup>®</sup> symbol. All references to other trademarks belonging to third parties that appear in this document shall be understood to refer to those registered trademark owned by others.

NKS libraries are created with no affiliation to Native Instruments. I am not paid, or even supported by Native Instruments. Downloading and usage of this library is at the users own risk. Payments are non refundable for change of mind, wrong download or not working. Be sure to download the demo version of a product before purchase to test it works or ask questions first if unsure. In the event it is a genuine problem or mistake, we may offer partial/full refund on a case-by-case basis. While we will try and offer as mucch support to get you going, there is no guarentee we can offer support required in all cases. There is no guarentee all libraries will work with all future versions of plugins or OS updates and if a major update of a library is needed there may be a small upgrade cost associated for the updated version if you require it.

Users are not authorised to share or distribute the files with anyone else without the consent of Freelance SoundLabs. We do regular checks and embedded fingerprints in downloads may mean if a library is discovered being distributed without concent, the associated account will be terminated. A lot of work and cost goes into managing this project and without user support it will not be possible to continue. Please do the right thing and support the work to help keep it affordable and ongoing for everyone.

NKS Library: UVI IRCAM Prepared Piano 2 Changelog

v3.0.0 (30 Jan 2024) - Initial library version